"THE UNIQUE" **SNYPER-LTE GRAPHYTE**

Siretza

CANAL STR

Na

"A STEP FUNCTION INCREASE IN CELLULAR SURVEYING PERFORMANCE"



The New SNYPER-LTE Graphyte

GRAPHYTE ADDS SIGNIFICANT DIMENSION TO AN ALREADY UNIQUE AND PROVEN FORMULA



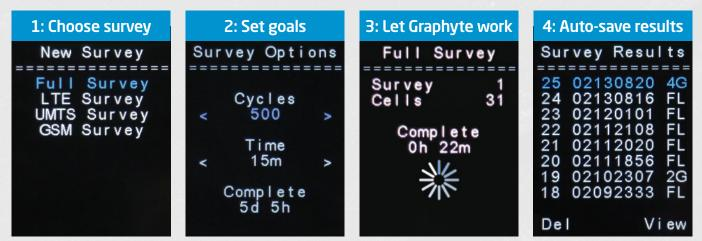
Graphyte logs multiple surveys: Sequentially • Automatically • Unattended

The Powerful SNYPER-LTE Graphyte

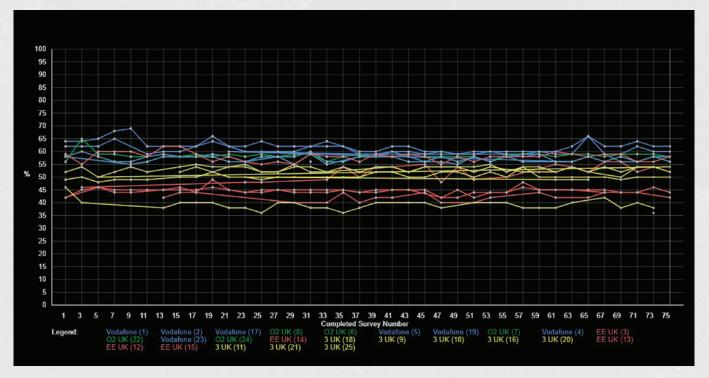
The Graphyte makes survey logging easy...



...with easy to follow menus



Typical Survey Graph from a 6 hour "LTE only" survey



Display graphical results on your PC with HTML reports

The Analytical SNYPER-LTE Graphyte

"slice and dice" your multi survey results



By Base

Station



By Mobile Network Operator

4G By Network Level - 2G, LTE 3G, LTE



Show all Visible Cells

liveSCAN on Graphyte



• Individual cell scanning

Results - auto-saved

Download data to view CSV

- Timestamped
- Logging period decided by user

Survey logs can be analysed on your PC in spreadsheet format

DL:	UL:	Net Name:	Signal:
959.6	914.6	02 UK	
1834	1739	EE UK	
951.6	906.6	Vodafone	1111111111
955.6	910.6	O2 UK	1111111111
952.8	907.8	Vodafone	
954.8	909.8	Vodafone	
1838.4	1743.4	EE UK	
955.2	910.2	O2 UK	11111111
953.8	908.8	Vodafone	11111111
953	908	Vodafone	
957.4	912.4	02 UK	1111111
957.8	912.8	02 UK	1111111
1834.8	1739.8	EE UK	111111
954.2	909.2	Vodafone	111111
955.4	910.4	02 UK	
958.8	913.8	02 UK	111111
956	911	O2 UK	111111

Typical representation of a liveSCAN log

Siretta Limited Siretta Limited SNYPER Livescan Survey Results					
www.siretta.co.uk					
+44 1189 769 014					
File Created 11/02/2018 21:48					
IMEI Number	351622073255156				
Hardware Version	GRAPHYTE-LTE V3				
Firmware Version	20.00.403				
File Name	LL112108.csv				
Timestamp	1518385722				
EARFCN = 6175	MCC = 234	MNC = 20			

Time:	Elapsed:	dBm:	%:	RSSI:
0	00:00:00	-77	62	18
2	00:00:02	-81	56	16
4	00:00:04	-85	50	14
6	00:00:06	-78	60	17
8	00:00:08	-80	58	16
10	00:00:10	-79	59	17
12	00:00:12	-78	60	17
14	00:00:14	-81	56	16
16	00:00:16	-85	50	14
18	00:00:18	-87	48	13
20	00:00:20	-81	56	16
22	00:00:22	-76	64	18
24	00:00:24	-78	60	17
26	00:00:26	-86	49	13
27	00:00:27	-88	46	12
29	00:00:29	-76	64	18
31	00:00:31	-78	60	17
33	00:00:33	-80	58	16
35	00:00:35	-77	62	18
37	00:00:37	-81	56	16
39	00:00:39	-82	55	15
41	00:00:41	-82	55	15

The SNYPER Success Story







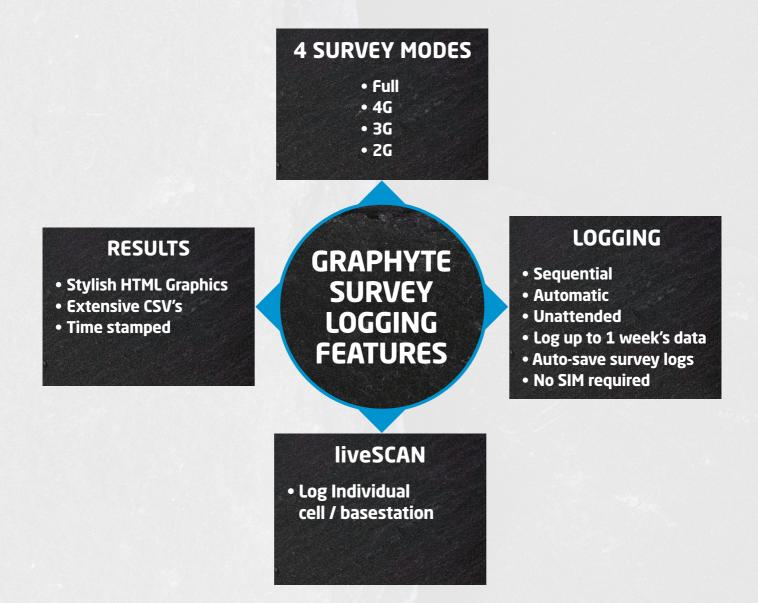
2G, 3G, LTE Cellular surveys

USB Downloads to a PC

liveSCAN Scan Cells Antenna alignment



Graphyte Multiple survey logging



SNYPER-LTE Graphyte:

Unique in monitoring cellular reliability and performance over time.

Perform unattended multiple surveys over a user defined time period to assess the best MNO for your application.

Siretta Ltd.

Basingstoke Road Spencers Wood Reading RG7 1PW United Kingdom

Tel: +44(0) 1189 769 000 email: sales@siretta.com www.siretta.com